### POWER SERIES

AVIVA RX ULM

-----

0 rx4.

Impressive rear wheel drive power chair

-

with advanced ULM seating



## A confident and comfortable drive.

Design. Technology. Performance.

Explore the **AVIVA** RX. A high performing rear wheel drive power chair, combined with the advanced ULM seating for maximum comfort and support in any environment.



### Design. Technology. Performance.

Take a closer look at the **AVIVA** RX base. The first from the AVIVA line, the AVIVA RX sets a new standard in rear wheel drive chairs. Designed with the latest technical innovations to give a more advanced drive performance.

#### CTC suspension (patented)

Designed to absorb vibrations or bumps during travel for optimum comfort and gives increased reassurance of stability with all four wheels remaining in contact with floor.

### LiNX G-Trac Gyro

Travelling long distances or at higher speeds has been made even easier with LiNX G-Trac Gyro technology. A gyro module within the electronics ensures the AVIVA RX follows control direction and stays on the right path.

### Compact design

A RX40

A shorter, narrower wheelbase and low seat height makes the AVIVA RX easy to manoeuvre with precise control in all environments and even easier for use in smaller spaces with a tight turning radius.



### Sleek & stylish

Clean lines, sleek angles and a high-quality finish, sets the AVIVA RX apart when it comes to aesthetics. Modern in design to look as good as it performs and can be customised with a choice of colours.

### Designed for clinical excellence.

ULM seating has been designed by our clinical experts to offer optimal comfort and support with a personalised fit, to support greater independence and accessibility.

Built with integrated adjustment, along with the smart Ultra Rail system, ensures the ULM can be tailored to provide the correct combined seating solution.



### Extended shear reduction

Designed around the natural pivot points of the body with an optimised range of powered positioning to ensure the seating remains supportive and comfortable. Design helps minimise shear and manage pressure redistribution.

### Tailored positioning

Highly modular and adjustable to suit needs as they change over time.





### LNX legrests

Extends in both length and elevation, working with powered recline to help reduce shear.



#### Award-winning Matrx<sup>\*</sup>

Personalised Matrx seating options to ensure an optimum fit every time.





# Advanced seating.

Working in combination with the highly adjustable ULM seating system, the award-winning **Matrx**<sup>\*</sup> seating range gives you a more supportive fit with increased protection, to ensure maximum comfort.









Choose from a selection of backrests, seat cushions, headrests and a range of accessories for a personalised seating solution.





#### Headrests

Our highly adjustable Matrx Elan headrest range is designed to enable effective positioning. The dual density moulded foam provides immersion, comfort and protection.



### Bodypoint positioning belts

For optimal function, mobility and stability we offer a choice of chest and positioning belts. This helps ensure both pelvis and upper body are secure for more control and improved functionality.



### Hip guides and lateral thigh/knee supports

A range of supports in various shapes and sizes. Adjustable quick release brackets for enhanced positioning, which are easy to remove for transfers.







#### **Backrest options**

A range of backrest options including our Matrx series are available for maximum postural support, pressure relief and exceptional microclimate control. Featuring built in contoured support for increased stability.



#### Seat cushions

Choose from a selection of seat cushions that support positioning and skin protection. Our advanced Matrx Libra is designed with a dual layer Flo-tech sac for enhanced shear management and can be adapted with additional positioning options.

## Featuring advanced LiNX<sup>®</sup> technology.

LiNX® technology helps give a personalised and confident drive experience. The innovative technology learns habits and preferences over time making it a super intuitive system.





## LiNX<sup>®</sup> Discover more.



### **360°**

#### New Resolve joystick mount

- Exceptional range of achievable joystick positions for optimised comfort.
- Adjustable tension release.
- Optimised comfort and control.



#### 3.5" Touchscreen

Impressive 3.5" colour touchscreen with joystick, speedometer and an odometer.







### **Specialist controls**

Including compact remotes, head arrays and four-switch proximity arrays.



### **Built-in Bluetooth®**

Enables connectivity to devices and environmental controls.



#### **Control input options**

A variety of control input options allow a personalised set up for maximum control and reassurance that the power chair will react consistently.

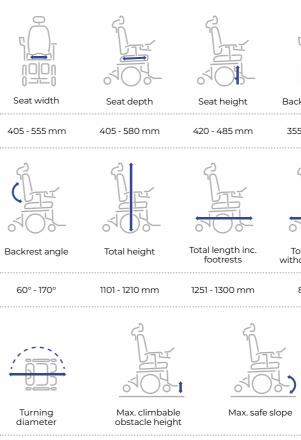
### Technical data.

Further information about this product, including the user manual, please visit our website **www.invacare.eu.com**.

### Colour collection

Black	Mercury Blue	Bengal Red	Silver	Midnight Purple

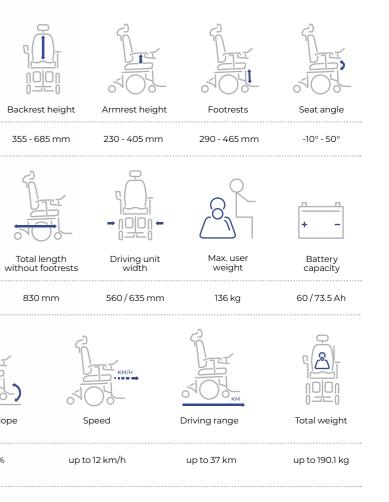




1975 - 2105 mm 75 mm (100 mm with kerb climber)

6°/10.5%





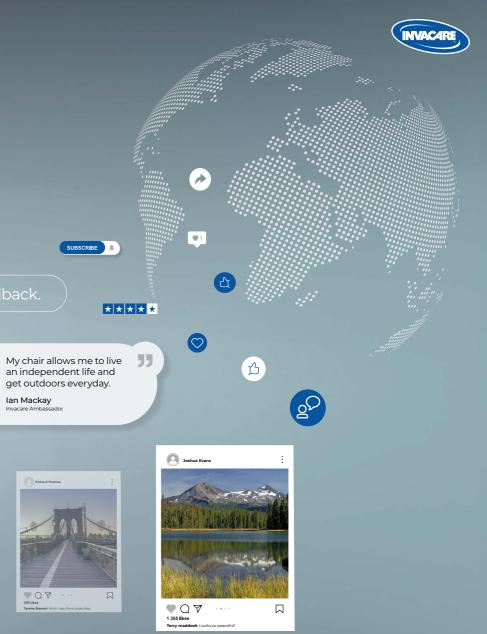
### Share your thoughts and help shape the future of power chairs.

We invite you to **share your feedback.** Your insights will help us better serve the power chair community.

Please scan and complete the form.



Thank you for letting us join your journey. **Invacare Power Series Team** 



### POWER SERIES

### AVIVA RX

AVIVA FX TDX SP2 Esprit Action Storm 4

**T: +44 1656 776222** uk@invacare.com

www.invacare.co.uk www.invacare.ie

© 2024 Invacare International GmbH. All rights reserved. All information quoted is believed to be correct at time of print. Invacare reserves the right to alter product specifications without prior consultation. UK - AVIVA RX ULM - 11/2024

